Introducing

FrogGate

Fast. Reliable. Effortless.

d Salitings



FrogGate Features



Indestructible gate arm

Lightweight but extremely durable carbon fiber arm ensures no vehicle damage and resists vandalism.



Easy to see, day & night

LED lights illuminate the gate arm as it opens and closes to communicate driver motion.



Auto reset feature

If hit or pushed, gate arm will de-couple and can automatically reset itself without any human intervention, ensuring all revenue is captured.



Swift entry & exit

Gate arm opens and closes rapidly keeping traffic congestion to a minimum.



Pedestrian safe

Laser safety ensures gate stays still if anything is in close proximity.



Sustainable

Superior engineering ensures less repair wastage. Retrofit or new build ready no cutting of loops or civil works required.



Your branding

Available with your own branding, keeping your aesthetic consistent



Cloud storage

All digital data is stored on offsite servers via cellular data communication

Our world-first zero maintenance barrier reduces your repair costs considerably.

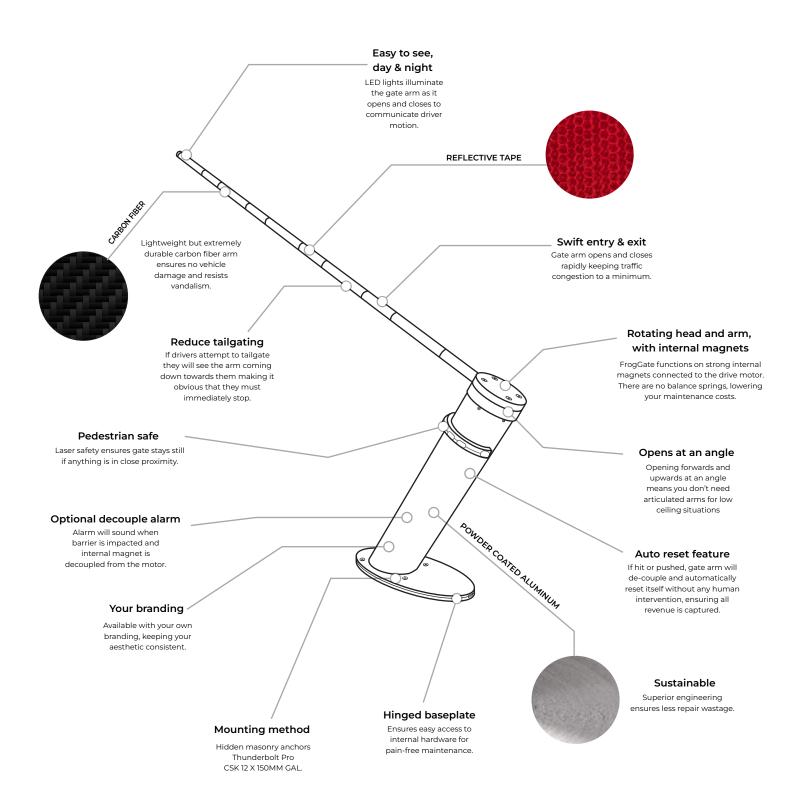
An automatic resetting barrier arm ensures limited operational downtime - protecting revenue collection and functional interference.


the whole time it actuates allowing drivers to move through the barrier much quicker with the confidence that it will clear their vehicle.

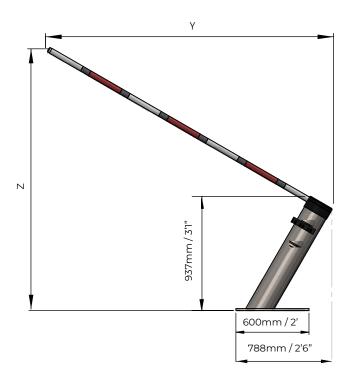
Zero maintenance:

- Harmonic drive system for high reliability
- No balance springs
- → Left-hand & right-hand available
- Standard key override
- External inputs for intercom, fire alarm overrides and remote open/close
- Automatic resetting barrier arm with magnetic couplings to protect itself from impact
- ✓ Low inertia carbon fiber arm
- ✓ Optional barrier decouple alarm
- Adjustable "gate open" position for low ceilings or obstructions
- Remotely configurable laser safety

FrogGate Features







Dimensions

X	Υ	Z
2500mm (8'2")	2304mm (7'7")	2144mm (7')
3000mm (9'10")	2737mm (9')	2394mm (7'11.5")

FrogGate Specifications

Input voltage

110/230VAC to 36VDC - 240W (internal AC/DC power supply can be mounted externally - up to 10m)

Opening speed

1.5 Seconds (adjustable)

Connectivity

Wired ethernet interface (for communication with payment kiosks)

Ingress protection rating

IP65

Column

Powder coated aluminum

Mounting method

Masonry anchors Thunderbolt Pro CSK 12 X 150MM GAL

Ordering codes

FPBGR25 - right hand opening 2500mm/8'2" arm.

FPBGL25 - left hand opening 2500mm/8'2" arm.

FPBGR30 - right hand opening 3000mm/9'10" arm.

FPBGL30 - left hand opening 3000 mm/9' 10" arm.